ILLAWARRA FLY STAGE 1 WORKBOOK

NAME-

ILLAWARRA FLY EDUCATION PROGRAM



NATURE DETECTIVE- HOW MANY CAN YOU SEE?

ADD 1 STROKE/TALLY MARK FOR EVERY TYPE
 OF FERN YOU SEE IN YOUR TOUR TODAY

SOFT TREE FERN	ROUGH TREE FERN





WHAT MAKES ME SPECIAL?

Name each animal below and say one unique feature. The first one is done for you.



NAME-SNAKE

FEATURE-BODY SHAPE



NAME-

FEATURE-



NAME-

FEATURE-



NAME-

FEATURE-

Rainforest Levels

Match each of the layers to their correct spot on

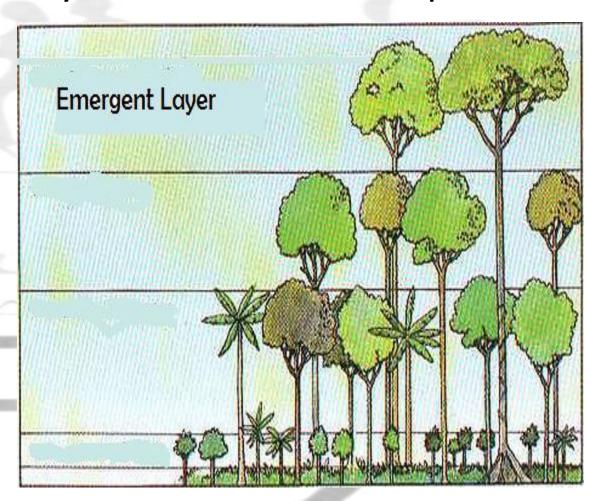
the picture

Forest Floor

Understory

Mid-level

Canopy



LONG LONG ZIPLINE

The zipline you see is 106 metres long. Circle the things below that are nearly as long as the zipline.










WHERE AM I?

Mark with an X on the map where you are at this point



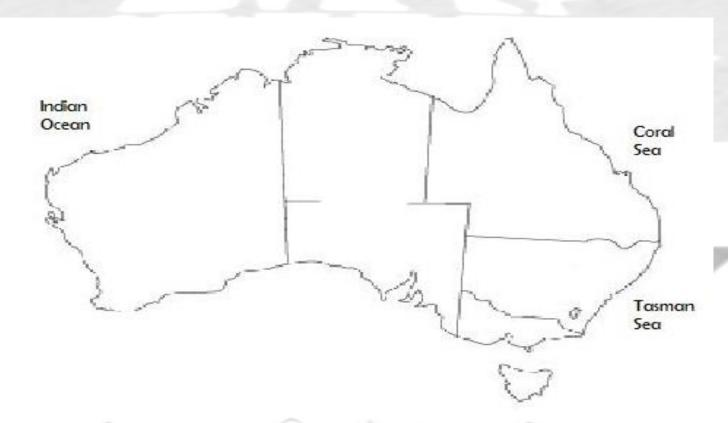
Which level of the rainforest am i in?

Colour/shade in the box next to the level of rainforest that you are in on the knight's tower.



Where in the world am 1?

Colour in the side of Australia that you are looking at now



WHERE AM I NOW?

Mark on the map with an X where you are on the walk at this point.



Why is it here?

	treetop walk? Write two
reasons in your own w	ords why it was built.
LLAVAF	REA

Forest Floor Feeding

Match each animal to what it eats

















What was my favourite part of the day?

•	Write down what was your favourite part of the
	tour and why. Draw a picture next to your writing
	in the box of your favourite part of the tour

-		